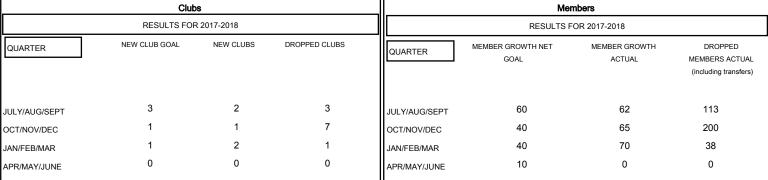


MONTHLY MEMBERSHIP PROGRESS REPORT

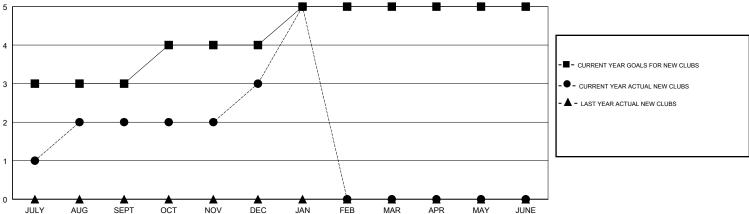
District 3233 C

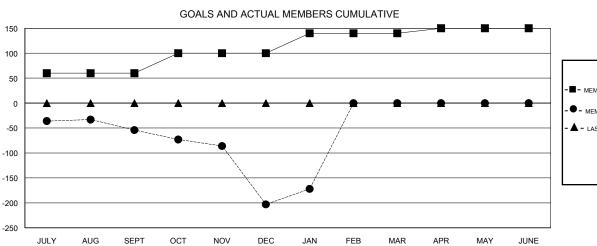
Results as of: 01/31/2018











| -■- MEMBER GROWTH NET GOAL | | | | | |
|-----------------------------------|--|--|--|--|--|
| - ● - MEMBER GROWTH ACTUAL | | | | | |
| - ▲ - LAST YEAR MEMBERSHIP ACTUAL | | | | | |
| | | | | | |
| | | | | | |
| | | | | | |

| DROPPED CLUBS: 11 | | 27 CLUBS OF 90 ADDED 1 OR MORE NEW MEMBERS | GENDER DISTRIBUTION MALE 1,893 (74.56%) FEMALE 646 (25.44%) | |
|-------------------------------|-----------------|---|---|-----------------------|
| DROPPED MEMBERS | | | Women Percentage | Fiscal Year Goal: 20% |
| DECEASED CLUB CANCELLED OTHER | 2 180 169 | CLICK HERE FOR CUMULATIVE MEMBERSHIP DATA | TOTAL FAMILY UNIT MEMBERS FAMILY MEMBERS PAYING HALF DUES | |
| TOTAL | 351 | | DUES | |

606

322